DV42H5200EP

Samsung Front-Load Electric Dryer

7.5 cu. ft. Capacity DOE

Features

- Steam Drying Technology:
 - Steam Refresh
 - Steam Wrinkle Away
- Smart Care
- 11 Preset Drying Cycles
- 10 Options
- 4 Temperature Settings
- 4-Way Venting
- Sensor Dry Detects Moisture and Adjusts Drying Time
- Dryer Drum Light
- Reversible See-Through Door

Convenience

- Child Lock
- My Cycle Option
- Lint Filter Indicator





Steam Dry



Smart Care

Available Colors:



Platinum



Signature Features

STEAM DRY

- Steam away wrinkles.
- Helps remove odors and freshen clothes.
- Spend less time ironing.
- Fewer trips to the dry cleaner.

SMART CARE

- Troubleshoot with your smartphone.
- Perform a quick diagnosis of your washer and dryer right from your smartphone.*
- *Available for iPhone 4/4S/5/5S and Galaxy S1/S2/S3/S4 NOTE/NOTE2.

SENSOR DRY

• Automatically adjusts drying time by sensing moisture so your clothes don't over or under dry.



Ranked "Highest in Customer Satisfaction with Clothes Dryers" by J.D. Power and Associates.

(5 Consecutive Years)

DV42H5200EP

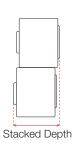
Samsung Front-Load Electric Dryer

Installing Options









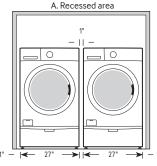
Installing Your Dryer

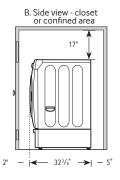
1. Alcove or closet installation

MINIMUM CLEARANCES FOR CLOSET AND ALCOVE INSTALLATIONS:

Sides -1" Rear $-5^{7}/8$ " Top -17" Closet Front -2"

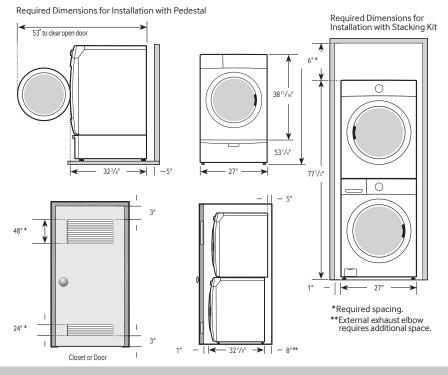
If the washer and dryer are installed together, the closet front must have at least a 72" unobstructed air opening. Your washer alone does not require a specific air opening.





Dimensions

2. With optional pedestal base or stacking kit



7.5 cu. ft. Capacity DOE

4-Way Venting

11 Preset Dry Cycles:

Steam Refresh, Steam Wrinkle Away, Normal, Heavy Duty, Permanent Press, Bedding, Delicates, Sanitize, Time Dry, Air Fluff, Quick Dry

10 Options:

Mixed Load Bell, Wrinkle Prevent, Anti Static, Small Load Care, My Cycle, Adjust Time, Sound, Child Lock, Smart Care, Drum Light

4 Temperature Settings:

High, Medium, Low, Extra Low

4 Dry Levels:

Very Dry, More Dry, Normal Dry, Damp Dry

2 Signal Level Settings:

On/Off

Warranty

One (1) Year Parts and Labor Two (2) Years Control Board Three (3) Years Stainless Steel Drum Ten (10) Years Direct Drive Motor

Product Dimensions & Weight (WxHxD)

Dimensions: $27'' \times 38^{11}/_{16}'' \times 32^{3}/_{8}''$

Weight: 126 lbs

Shipping Dimensions & Weight (WxHxD)

Dimensions: $29^{1}/_{4}$ " x $42^{1}/_{4}$ " x $33^{1}/_{2}$ "

Weight: 134 lbs

Electric	Model#	UPC Code
Platinum	DV42H5200EP	887276963204
White	DV42H5200EW	887276963211

 Gas
 Model #
 UPC Code

 Platinum
 DV42H5200GP
 887276963235

 White
 DV42H5200GW
 887276963242

Matching Washer

Platinum WF42H5200AP 887276963082 White WF42H5200AW 887276962993

Actual color may vary. Design, specifications, and color availability are subject to change without notice. Non-metric weights and measurements are approximate.

WE357A0P



15 In. Laundry Pedestal with 26 lbs. Capacity in Platinum



The Samsung WE357AOR Platinum 15 In. Laundry Pedestal with 26 lbs. Capacity adds extra storage space to your laundry room and helps make doing laundry physically easier. The pedestal helps keep your laundry room organized so you spend less time trying to find what you need, while keeping essential items in one, easy-to-access place. This pedestal also raises your washer and dryer to a more comfortable height (15"), making loading and unloading laundry easier on your arms, legs and back.

Features

- 15-inch laundry pedestal
- 26 lb. storage capacity
- Raises washer or dryer to more convenient height
- Self closing storage drawer
- Holds 100 ounce container of detergent
- Ergonomic door grip
- Adjustable divider
- Compatible with selected Samsung washers and dryers
- Put an end to clutter in your laundry room

Product Dimensions and Weight (H x L x W):

Dimensions: 15 x 28.5 x 27

Weight: 51 lbs